# Watercolor Lily Pads




This project uses a fun technique of drawing right onto wet paper with watercolor pencils.

The result is a loose watercolor effect that can be done by students from ages 7 and up!

## Supplies:

Set of watercolor pencils Watercolor brush Watercolor paper, 9" x 12" Pencil Eraser "Lily pads" photo reference (see below) Paper Towels Can of water


Note: Remember to ALWAYS refer to the photo reference of the REAL lily pads below at EVERY step!



© Karine Bauch 2010. Copying is only allowed for personal, educational purposes. Resale of this project is strictly prohibited.

## **Masterpiece Art Instruction**

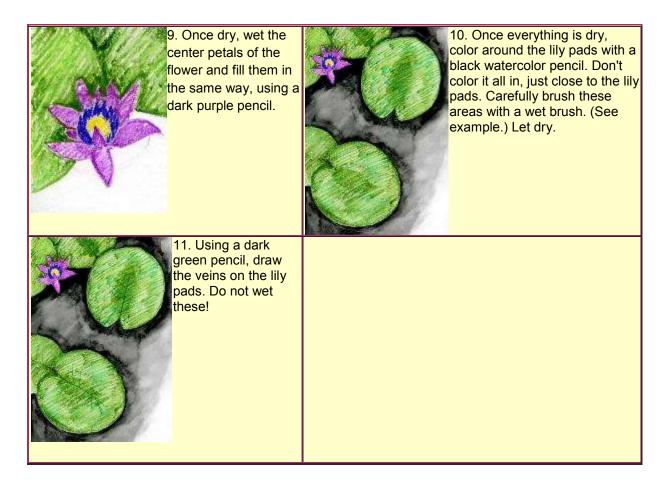
## www.teachartathome.com



© Karine Bauch 2010. Copying is only allowed for personal, educational purposes. Resale of this project is strictly prohibited.

## **Masterpiece Art Instruction**

#### www.teachartathome.com



#### Photo Reference:



Lily pad Photo reference Courtesy of *AarinFreePhoto.com*